FOR PROFESSIONAL INVESTORS ONLY

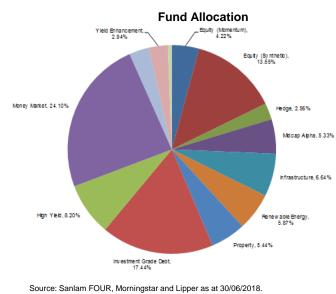




Performance Review

After a difficult first quarter markets regained their composure with gains across the board. The period saw an initial softening of the US president's stance on trade tariffs and the historic first meeting with the North Korean leader to discuss nuclear disarmament. Sterling weakness, higher commodity prices and corporate activity helped the FTSE 100 to a new high midway through the period. Volatility increased in June as the issue of trade tariffs returned and threatened an all out trade war with neither the US nor China wanting to give up any ground.

Against this backdrop the Fund rose 2.93% over the quarter. All bar one of the strategies were positive, the most notable being global equity strategies, property and infrastructure whilst midcap alpha was the only negative contributor in the quarter.



Performance Data

	Inception Date	QTR	YTD	1yr	3yrs	5yrs	Since Inception
B GBP Accumulation	31/01/13	2.9	0.9	4.4	5.2	3.5	3.8
A GBP Accumulation	11/11/13	2.7	0.5	3.6	4.4	n/a	2.7
B USD Accumulation	29/11/13	3.3	1.6	6.0	6.1	n/a	3.9

Performance beyond one year is annualised

12 Months to	Jun-18	Jun-17	Jun-16	Jun-15	Jun-14
B GBP Accumulation	4.4	10.2	1.2	0.4	1.7
A GBP Accumulation	3.6	9.4	0.4	-0.4	-
B USD Accumulation	6.0	11.2	1.2	0.0	

Market Recap

Aided by a weak pound, strong commodity prices and corporate activity in a number of blue-chips the FTSE 100 gained 6.8% in April whilst the MSCI World Index rose 1.2%. The yield on 10 year US government bonds went above 3% for the first time since the end of 2013.

Equity indices continued their strong recovery in the first half of May, but the political risks that have been bubbling under the surface made a sudden return to the top of the agenda. Italy's troubles in forming a government reminded investors of the tensions and risks that still exist in Europe, whilst president Trump did his best to upset his allies with trade tariffs. Overall equities finished off the highs but in positive territory, and bond yields in the US and UK were lower on safe haven buying. Past performance is not an indicator of future performance.

In June, equity markets began the month with solid gains, but trade tariffs imposed by president Trump on countries across the globe meant the initial strength eventually gave way to weakness. European markets fell 3-5% from their highs but the real pain was felt in emerging markets where the MSCI EM index fell 9% peak to trough from its mid-month high. With the exception of Italy, developed market government bonds posted small gains over the month.



Quarterly Newsletter

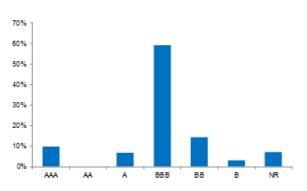
Performance Attribution

Q2 2018

	Q2 2018	YTD
Equity (Momentum)	0.11%	-0.11%
Hedge	-0.16%	-0.07%
Global Equity (Synthetic)	0.60%	-0.08%
Infrastructure	0.49%	-0.19%
Renewable Energy	0.38%	0.32%
Property	0.50%	0.38%
Other Alternatives	0.05%	0.01%
Investment Grade Debt	0.05%	0.11%
Commodities	0.00%	0.00%
High Yield	0.01%	0.02%
Midcap Alpha	-0.02%	0.14%
Emerging Markets Relative	0.00%	0.00%
Opportunistic	0.21%	0.26%
Money Market	0.12%	0.12%
Yield Enhancement	0.13%	-0.03%
Cash (incl. expenses)	0.00%	-0.02%
Total	2.52%	0.85%
B GBP NAV Return	2.93%	0.87%
Differential	0.41%	0.02%
NAV B USD	3.27%	1.64%

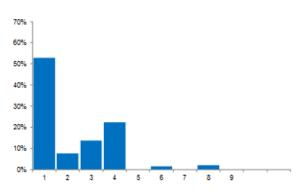
Top 10 Holdings		
3.82%	BHP Billiton Finance Ltd FRN 22/10/2077	
3.69%	J Sainsbury Plc FRN 30/07/2049	
3.51%	Vodafone 8.125% 26/11/2018	
3.44%	Glencore Finance Europe 6.50% 27/02/2019	
3.41%	Citigroup Inc 5.125% 12/12/2018	
3.40%	Experian Finance Plc 4.75% 23/11/2018	
3.39%	Greencoat UK Wind Plc	
3.33%	Lloyds Bank FRN 27/06/2049	
3.29%	ABN Amro Bank NV 2.50% 18/12/2018	
3.29%	Santander UK Plc F/R 08/07/2019	

Credit Quality



Source: Sanlam FOUR as at 30/06/2018.

Duration



Outlook

The Brexit question remains unclear in terms of how it will affect the UK's relationship with Europe and the deadline is fast approaching. The instituting of US tariffs on many of its largest trading partners has been met with quick reprisals and, with no party wanting to back down, the situation could get worse before it gets better. Volatility has ticked up in the face of this uncertainty as markets digest the possible effects of a trade war on global growth. These two events are likely to continue to set the tone for markets for the foreseeable future.

The fund's position is unchanged and continues to favour option based strategies for equity exposure. Alongside the equity exposure, we have stable cash generative assets such as infrastructure, renewable energy and property securities. This position allows the fund to participate in positive moves whilst being able to defend under adverse conditions. Around a quarter of the portfolio is currently invested in real assets with a strong link to inflation and yields of more than 4%. Our risk to interest rates is relatively low due to a weighted duration of about 1.7 years.



CONTACT US

WHOLESALE

Liz Adnitt Sales Director

T

Alexandra Dacres-Hogg Sales Manager

- +44 (0) 20 3116 4071
- Liz.Adnitt@SanlamFOUR.com

2 +44 (0) 20 3116 4041

Alexandra.Dacreshogg@SanlamFOUR.com

INSTITUTIONAL

Carole Costello Head of Consultant Relations

2 +44 (0) 20 3116 4040 Carole.Costello@SanlamFOUR.com

Sanlam FOUR Investments UK Limited 1 Ely Place London EC1N 6RY

+44 (0) 20 3116 4000

www.SanlamFOUR.com

Important Information

This is a Section 65 approved fund under the Collective Investment Schemes Control Act 45, 2002 (CISCA). Sanlam Collective Investments (RF) (Pty) Ltd is the South African Representative Office for this fund

The Fund has holdings which are denominated in currencies other than sterling and may be affected by movements in exchange rates. Consequently the value of an investment may rise or fall in line with the exchange rates.

The fund can invest in derivatives. Derivatives are used to protect against fluctuations in currencies, credit risk and interests rates or for investment purposes. There is a risk that losses could be made on derivative positions or that the counterparties could fail to complete on transactions. The Fund's expenses are charged to capital. This has the effect of increasing

dividends while constraining capital appreciation. Part of the fund is invested in bonds. The government or company issuer of a bond might not be able to repay either the interest or the original loan amount and therefore default on the debt. This would affect the credit rating of the bond and, in turn, the value of the fund. Investment in bonds and other debt instruments (including related derivatives) is subject to interest rate risk. If long-term interest rates rise, the value of your shares is likely to fall.

The value of this portfolio is subject to fluctuation and past performance is not necessarily a guide to future performance. The performance is calculated for the portfolio and the actual invision of this portfolio is subject to fluctuation and past performance is not necessarily a guide to future performance. The performance is calculated for the portfolio and the actual invision of this performance will differ as a result of initial fees, the actual investment date, the date of reinvestment and dividend withholding tax. All terms exclude costs. Fluctuations or movements in exchange rates may cause the value of underlying investments to go up or down. Do remember that the value of participatory interests or the investment and the income generated from them may go down as well as up and is not guaranteed, therefore, you may not get back the amount originally invested and potentially risk total loss of capital. Therefore, the Manager does not provide any guarantee either with respect to the capital or the return of a portfolio. The Manager has the right to close any Portfolios to new investors that manage them more efficiently in accordance with their mandates. Collective Investment Schemes are traded at ruling prices and can engage in borrowing and scrip lending. Collective Investment Schemes (CIS) are generally medium to long term investments. A schedule of fees and charges and maximum commissions is available on request free of charge from the Manager, the Investment Manager or at www.sanlam.ie.

Issued and approved by Sanlam FOUR Investments UK Limited ("Sanlam FOUR"), a limited liability company incorporated in England & Wales with registered number 5809399 and having its registered office at 1 Ely Place, London EC1N 6RY. Sanlam FOUR is authorised and regulated in the United Kingdom by the Financial Conduct Authority (FRN 459237) to undertake regulated investment business.

The Fund is a sub-fund of the Sanlam Universal Funds plc, a company incorporated with limited liability as an open-ended umbrella investment company with variable capital and segregated liability between sub-funds under the laws of Ireland and authorised by the Central Bank. The Fund is managed by Sanlam Asset Management (Ireland) Limited, Beech House, Beech Hill Road, Dublin 4, Ireland, Tel + 353 1 205 3510, Fax + 353 1 205 3521 which is authorised by the Central Bank of Ireland, as a UCITS Management Company and Alternative Investment Fund Manager, and is licensed as a Financial Service Provider in terms of Section 8 of the South African FAIS Act of 2002. Sanlam Asset Management is a registered business name of Sanlam Asset Management (Ireland) Limited. Sanlam Asset Management has appointed Sanlam FOUR Investments UK Ltd as Investment Manager to this fund. This document is provided to give an indication of the investment and does not constitute an offer/invitation to sell or buy any securities in any fund managed by us nor a solicitation

to purchase securities in any company or investment product. It does not form part of any contract for the sale or purchase of any investment. The information contained in this document is for guidance only and does not constitute financial advice.

The fund price is calculated on a net asset value basis, which is the total value of all assets in the portfolio including any income and expense accruals. Trail commission and incentives may be paid and are for the account of the manager. Performance figures quoted are from Sanlam FOUR and are shown net of fees. Performance figures for periods longer than 12 months are annualized. NAV to NAV figures are used. Calculations are based on a lump sum investment.

are annualized. NAV to NAV figures are used. Calculations are based on a lump sum investment. Please note that all Sanlam FOUR Funds carry some degree of risks which may have an adverse effect on the future value of your investment. Any offering is made only pursuant to the relevant offering document, together with the current financial statements of the relevant fund, and the relevant subscription/application forms, all of which must be read in their entirety together with the Sanlam Universal Funds plc prospectus, the Fund supplement, the MDD and the KIID. All these documents explain different types of specific risks associated with the investment portfolio of each of our products and are available free of charge from the Manager or at www.sanlam.ie. No offer to purchase securities will be made or accepted prior to receipt by the offeree of these documents, and the completion of all appropriate documentation. Use or rely on this information at your own risk. Independent professional financial advice should always be sought before making an investment decision as not all investments are suitable for all investors. This document contains information intended only for the person to whom it is addressed or presented (Investment Professionals, defined as Eligible Counterparties or Professional Cliente) are the investment decision are the completion of the person to whom it is addressed or presented (Investment Professionals, defined as Eligible Counterparties or Professional

Clients), and is intended for evaluation purposes, with no licence to use the content or materials within. It must not be distributed to general public, or relied upon by Retail Investors.

The opinions are those of the author at the time of publication and are subject to change, without notice, at any time due to changes in market or economic conditions. Whilst care has been taken in compiling the content of this document, neither Sanlam FOUR nor any other person makes any guarantee, representation or warranty, express or implied as to its accuracy, completeness or fairness of the information and opinions contained in this document, which has been prepared in good faith, and to the fullest extent permissible under UK law. Some parts/sections of this document may been compiled from external sources. Whilst these sources are believed to be reliable, the information has not been independently verified and is subject to material amendment, revision and updating, therefore no representation is made as to its accuracy or completeness. No reliance may be placed for any purpose whatsoever on the information, representations or opinions contained in this document nor shall it or any part of it form the basis of or act as an inducement to enter into enter into any contract for any securities, and to the fullest extent permissible under UK law no liability is accepted or any such information, representations or opinions. The comments should not be construed as a recommendation of individual holdings or market sectors, but as an illustration of broader themes.

Statements in this document that reflect projections or expectations of future financial or economic performance of a strategy, or of markets in general, and statements of any Sanlam FOUR strategies' plans and objectives for future operations are forward-looking statements. Actual results or events may differ materially from those projected, estimated, assumed or anticipated in any such forward-looking statement. Important factors that could result in such differences, in addition to the other factors noted with forward-looking statements, include general economic conditions such as inflation, recession and interest rates, political or business conditions or in the tax or regulatory framework in the UK or other relevant jurisdictions, any of which could cause actual results to vary materially from the future results implied in such forward-looking statements. No assurance can be given as to the future results that will be achieved.

Sanlam FOUR makes no representation as to whether any illustration/example mentioned in this document is now or was ever held in any Sanlam FOUR Fund or Model Portfolio. Examples / Illustrations shown are only for the limited purpose of analysing general market, economic conditions or highlighting specific elements of the research process. All of the information herein should be treated as confidential material with no less care than that afforded to the addressee's own confidential material of the most sensitive nature

All of the information herein should be treated as confidential material with no less care than that afforded to the addressee's own confidential material of the most sensitive nature Neither Sanlam FOUR nor any other person accepts responsibility or liability whatsoever for any loss howsoever arising, either directly or indirectly from any use of this presentation or its contents or otherwise arising in connection therewith. It should not be copied, faxed, reproduced, divulged or redistributed or passed on, directly or indirectly, to any other person or published in whole or in part, for any purpose, without the express written consent of Sanlam FOUR. This document may constitute material non-public information, the disclosure of which may be prohibited by law, and the legal responsibility for its use is borne solely by the recipient. There is no certainty the investment objectives of the portfolios or strategies mentioned in this document will acclually be achieved and no warranty or representation is given to this effect. Sanlam FOUR funds mentioned in this document are only available for sale in certain jurisdictions. For the avoidance of doubt, this document is not intended to promote these Funds to any person in any jurisdiction where such promotion is not permitted under applicable laws and regulations. Potential investors in these Funds should inform themselves of the applicable laws and regulations of the countries of their citizenship, residence or domicile and which might be relevant to any type of transaction in shares/units of our Funds. By accepting the terms of this disclaimer, you expressly acknowledge that you are, as the case may be, an investor who is legally or otherwise duly authorised to seek information about our Funds. ZDD718/6711018 LIKINet ZD0718(57)1018 UKInst